

REFURBISHMENT THE REPAIR AND PROTECTION OF REINFORCED CONCRETE WITH SIKA

IN ACCORDANCE WITH EUROPEAN STANDARDS EN 1504



BUILDING TRUST

SIKA - YOUR PARTNER

Deterioration of concrete may happen due to corrosion, structural damage, water infiltration, freeze and thaw cycles, seismic activity, reactive aggregates etc. Years of research plus decades of practical experience have enabled Sika to develop a fully comprehensive solution to restore and rehabilitate concrete structures. Sika customer advice and support is second to none, from concept to successful completion on site. This is all based on more than 100 years of experience on large and small projects all over the world.

CONTENT

04	Concrete Repair and Protection				
06	The Root Causes of Concrete Damage and Detoriation				
10	An Overview of the Principles of Concrete Repair and Protection According to EN 1504-9				
12	The Principles of Concrete Repair and Protection				
14	An Overview of the Principles and Methods of Repair and Protection from EN 1504-9				
16	EN 1504-9				
	Principle 1: Protection against Ingress				
	Principle 2: Moisture Control				
	Principle 3: Concrete Restoration				
	Principle 4: Strutural Strengthening				
	Principle 5: Physical Resistance				
	Principle 6: Chemical Resistance				
	Principle 7: Preserving or Restoring Passivity				
	Principle 8: Increasing Resestivity				
	Principle 9: Cathodic Control				
	Principle10: Cathodic Protection				
	Principle 11: Control of Anodic Areas				
42	Summary Flow Chart				
44	Selection of the Methods to be Used for Concrete Repair				
46	Selection of the Methods to be Used for Concrete and Reinforcement Protection				
48	Sika Products and Systems				
50	Assessments of Sika Products and Systems				
52	Examples of Typical Concrete Damage and its Repair and Protection with Sika Systems				
54	Sika and the International Concrete Repair Institute (ICRI)				

CONCRETE REPAIR AND PROTECTION

With corrosion management in reinforced concrete structures

THE EUROPEAN STANDARDS EN 1504 SERIES

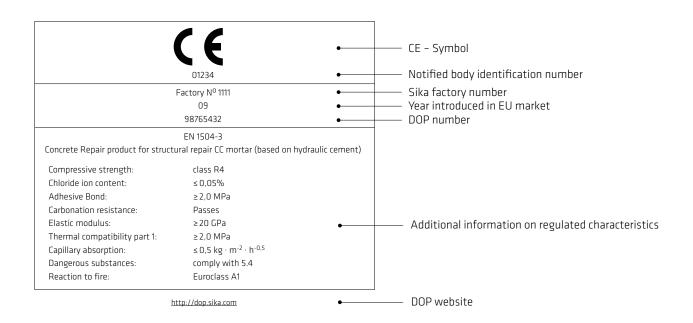
The European Standards EN 1504 consist of 10 parts and is a systematic approach to rehabilitating concrete. With these documents products for the protection and repair of concrete structures are defined. Quality control of the repair materials production and the execution of the works on site are also all part of these standards.

EN 1504 - 1	Describes terms and definitions within the standard		
EN 1504 - 2	Provides specifications for surface protection products / systems for concrete		
EN 1504 - 3	Provides specifications for repairing concrete		
EN 1504 - 4	Provides specifications for structural bonding		
EN 1504 - 5	Provides specifications for concrete injection		
EN 1504 - 6	Provides specifications for anchoring of reinforcing steel bars		
EN 1504 - 7	Provides specifications for reinforcement corrosion protection		
EN 1504 - 8	Describes the quality control and evaluation of conformity for the manufacturing companies		
EN 1504 - 9	Defines the general principles for the use of products and systems, for the repair and protection of concrete		
EN 1504 - 10	 Provides information on site applications of products and quality control of the works 		

CE MARKING

Δ

The European Standards EN 1504 have been fully implemented since January, 2009. Existing National Standards which have not been harmonized with the new EN 1504 were withdrawn at the end of 2008 and CE Marking has become mandatory. All products used for concrete repair and protection now have to be CE marked in accordance with the appropriate part of EN 1504. This CE conformity marking contains the following information – using the example of a concrete repair mortar suitable for structural use:





CONCRETE REPAIR AND PROTECTION PROCESS – PROJECT PHASES

In Accordance with European Standard EN 1504-9

1

Information about the Structure

A study is carried out at the beginning of a project to collect information about the structure. This may include:

- General condition and history
- Documentation e.g. calculations, drawings and specifications etc.
- Repair and maintenance schedule

This information will provide valuable data to understand the existing condition of the structure.

2

Process of Assessment

In-depth condition survey shall be made of the visible and not readily visible defects of a structure to address the root causes of the damage. This will be used to assess the ability of the structure to perform its function.

The survey and its assessment shall only be carried out by a suitably qualified and experienced person.

In the event of not carrying out any repairs to the concrete structure a qualified Engineer may give an estimation of the remaining service life.

The aim of a concrete survey is to identify defects.

- Types of defects to the concrete
- Mechanical
- Chemical
- Physical
- Defects in concrete due to reinforcement corrosion



3

Management Strategy

Based on the assessment of the survey, the owner has a number of options to be selected while deciding the relevant actions to meet the future requirements of the structure.

For example the repair options can be defined from the following:

- Do nothing or downgrade the capacity
- Prevent or reduce further damage without repair
- Repair all or part of the structure
- Reconstruction of all or part of the structure
- Demolition

Important factors when considering these options:

- Intended design life following repair and protection
- Required durability or performance
- Safety issues during repair works
- Possibility of further repair works in the future including access and maintenance
- Consequences and likelihood of structural failure
- Consequences and likelihood of partial failure

And environmentally:

- Protection from sun, rain, frost, wind, salt and/or other pollutants during the works
- Environmental impact of/or restrictions on the works in progress
- Noise and dust pollution
- Time needed to carry out the work etc.

Future maintenance:

Any future inspection and maintenance work that will need to be undertaken during the defined service life of the structure, shall also be defined as part of the management strategy.

4

Design of Repair Work

The relevant protection and repair principles will be defined from EN 1504-9 and the repair options contained in the management strategy.

The design philosophy for repair shall take into consideration the following:

- Type, causes and extend of defects
- Future service conditions
- Future maintenance program

Following the selection of the relevant principles from EN 1504-9, the Design Engineer shall also consider the intended use of the structure.

In the case of concrete refurbishment the specifications can be drawn up based on the requirements of the relevant parts 2 to 7 of EN 1504 (e.g. freeze and thaw cycles in external situations where appropriate).

It is important this work considers not only the long term performance of the structure, but also the affect of the selected materials on the rest of the structure i.e. no adverse affect.

5

Repair Work

Based on the relevant principles selected from EN 1504, the appropriate method of work is then based on:

- Site access
- Site conditions (e.g. selection of appropriate repair method – patch repair, pouring or spray application)
- Health and safety issues
- ∎ etc.

The surface preparation, application and Quality Control procedure for the repair works shall be carried out in accordance with the recommendations contained in Part 10 of EN 1504.

6

Acceptance of Repair Work

Complete records of all the materials used in the works shall be provided for future reference at the end of each project. These shall include the answer to these following issues:

- What is the anticipated new life expectancy?
- What is the mode and result of the selected materials eventual deterioration, i.e. chalking, embrittlement, discoloration or delamination?
- What is the inspection period?
- What remedial work might be required in case of deterioration?



THE ROOT CAUSES OF CONCRETE DAMAGE AND DETORIATION

Assessment from the condition survey and the results of laboratory diagnosis

CONCRETE DEFECTS AND DAMAGE



MECHANICAL ATTACK

Cause	Rele
	forı
Impact	Prin
Overloading	Prin
Movement	Prin
Vibration, Earthquake, Explosion	Prin

Relevant principles for repair and protection
Principles 3,5
Principles 3,4
Principles 3,4
Principles 3,4



CHEMICAL	ATTACK
GITEF-IIG/ IE	/

Cause

AAR Alkali aggregate reactions Aggressive chemical Exposure Bacterial or other biological action Efflorescence / leaching Relevant principles for repair and protection Principles 1,2,3 Principles 1,2,6 Principles 1,2,6 Principles 1,2



PHYSICAL ATTAC	К
Cause	

Freeze/thaw action Thermal movement Salt crystal expansion Shrinkage Erosion Abrasion and wear Relevant principles for repair and protection Principles 1,2,3,5 Principles 1,3 Principles 1,2,3 Principles 1,4 Principles 3,5 Principles 3,5





CONCRETE DAMAGE DUE TO STEEL REINFORCEMENT CORROSION

Relevant principles

Principles 1, 2, 3, 7, 8, 11

Relevant principles

for repair and protection

Principles 1, 2, 3, 7, 8, 9, 11

for repair and protection

CHEMICAL ATTACK

Cause

Carbon dioxide (CO₂) inthe atmosphere reacting with calcium hydroxide in the concrete pore liquid.

 $CO_2 + Ca(OH)_2 \rightarrow CaCO_3 + H_2O$

Soluble and strongly alkaline pH 12 - 13 → almost insoluble and much less alkaline pH 9. Steel protected (passivation) → steel unprotected

CORROSIVE CONTAMINANTS E.G. CHLORIDES

Cause

Chlorides accelerate the corrosion process and can also cause dangerous "pitting" corrosion.

At above 0.2 – 0.4% concentration in the concrete chlorides can break down the passive oxide protective layer on the steel surface.

Chlorides are typically from marine/ salt water exposure and/or the use of de-icing salts.

STRAY ELECTRICAL CURRENT

Cause

Metals of different electropotential are connected to each other in the concrete and corrosion occurs.

Corrosion can also be due to stray electrical currents from power supply and transmission networks. Relevant principles for repair and protection

No specific Repair Principles defined at this time. For repair of the concrete use Principles 2,3,10

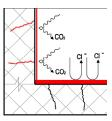






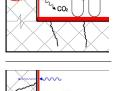
AN OVERVIEW OF THE PRINCIPLES OF CONCRETE REPAIR AND **PROTECTION ACCORDING EN-1504-9**

THE PRINCIPLES RELATING TO CONCRETE DEFECTS




PRINCIPLE 1

Protection against ingress




PRINCIPLE 2 Moisture control

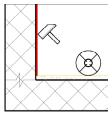




PRINCIPLE 3 Concrete restoration




PRINCIPLE 4 Structural strengthening



PRINCIPLE 5 Increasing physical resistance

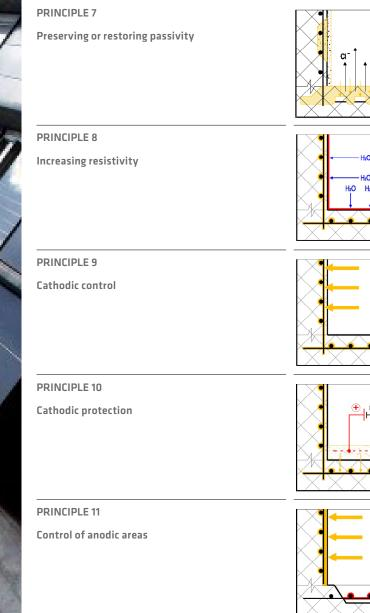
PRINCIPLE 6

Resistance to chemicals





THE PRINCIPLES RELATING TO STEEL REINFORCEMENT CORROSION



The repair and protection of concrete structures require relatively complex assessment and design. By introducing and defining the key principles of repair and protection, EN 1504-9 helps owners and construction professionals to fully understand the problems and solutions throughout the different stages of the repair and protection process.

THE PRINCIPLES OF CONCRETE REPAIR AND PROTECTION

WHY PRINCIPLES?

For many years, the different types of damage and the root causes of this damage have been well known and equally the correct repair and protection methods have also been established. All of this knowledge and expertise is now summarized and clearly set out as 11 Principles in EN 1504, Part 9. These allow the Engineer to correctly repair and protect all of the potential damage that can occur in reinforced concrete structures. Principles 1 to 6 relate to defects in the concrete itself, Principles 7 to 11 relate to damage due to reinforcement corrosion.

The European Union fully introduced all of the European Standards 1504 in January 2009. These Standards define the assessment and diagnostic work required, the necessary products and systems including their performance, the alternative procedures and application methods, together with the quality control of the materials and the works on site.

THE USE OF THE EN 1504 PRINCIPLES

To assist Owners, Engineers and Contractors with the correct selection of repair Principles, Methods and then the appropriate products, together with their specification and use, Sika has developed a useful schematic system of approach. This is designed to meet the individual requirements of a structure, its exposure and use are illustrated on pages 44 to 47 of this brochure.





EXPERTISE AND EXPERIENCE FROM SIKA

THE SIKA SOLUTIONS IN ACCORDANCE WITH EN 1504

Sika is a global market and technology leader in the development and production of specialist products and systems for construction. The "Repair and Protection" of concrete structures is one of Sika's core competencies, with the Sika range including concrete admixtures, resin flooring and coating systems, all types of waterproofing solutions, sealing, bonding and strengthening solutions, as well as the complete range of products developed specifically for the repair and protection of concrete structures. These Sika products have all relevant international approvals and are available worldwide through the local Sika companies and our specialist contracting and distribution partners.

During the past 100 years, Sika has gained extensive experience and expertise in all aspects of concrete repair and protection, with documented project references dating back to the 1920's. Sika provides ALL of the necessary products for the technically correct repair and protection of concrete, ALL of which are fully in accordance with the Principles and Methods now defined in European Standards EN 1504. These include systems to repair damage and defects in the concrete and also to repair damage caused by steel reinforcement corrosion. Special Sika products and systems are also available for use on many different specific types of structures and for carrying out concrete repair works in all different application, climatic and exposure conditions.





AN OVERVIEW OF THE PRINCIPLES AND METHODS OF REPAIR AND PROTECTION FROM EN 1504-9

Tables 1 and 2 include all of the repair Principles and Methods in accordance with Part 9 of EN 1504. Following assessment from the condition survey and diagnosis of the root causes of damage, together with the owners repair objectives and requirements, the appropriate EN 1504 repair Principles and Methods can be selected.

TABLE 1: PRINCIPLES AND METHODS RELATED TO CONCRETE DEFECTS

Principle	Description	Method	Sika Solution	
Principle 1	Protection against	1.1 Hydrophobic Impregnations	Sikagard® range of hydrophobic impregnations	
	ingress Reducing or preventing the ingress of adverse agents, e.g. water,	1.2 Impregnations	Sikafloor [®] range of impregnations	
		1.3 Coatings	Sikagard® range of elastic and rigid coatings Sikafloor® range for flooring applications	
	other liquids, vapour,	1.4 Surface bandaging of cracks	Sikadur® Combiflex® system, and Sika® SealTape®	
	gas, chemicals and biological agents.	1.5 Filling of cracks	Sika® Injection systems, Sikadur® range	
	5 5	1.6 Transferring cracks into joints	Sikaflex® range, Sikadur®-Combiflex® System	
		1.7 Erecting external panels	SikaTack [®] -Panel System	
		1.8 Applying membranes	SikaProof® fully bonded membranes, Sikaplan® sheet membranes, Sikalastic® liquid applied membranes	
Principle 2	Moisture control	2.1 Hydrophobic impregnations	Sikagard® range of hydrophobic impregnations	
	Adjusting and main- taining the moisture	2.2 Impregnations	Sikafloor [®] range of impregnations	
	content in the concrete within a specified range of values.	2.3 Coatings	Sikagard® range of elastic and rigid coatings Sikafloor® range for flooring applications	
		2.4 Erecting external panels	SikaTack [®] -Panel System	
		2.5 Electrochemical treatment	A process	
Principle 3	Concrete restoration Restoring the original concrete to the originally specified profile and function. Restoring the concrete structure by replacing part of it.	3.1 Hand applied mortar	Sika MonoTop®, SikaTop®, Sikadur®	
		3.2 Recasting with concrete or mortar	Sika MonoTop® range, SikaGrout® range	
		3.3 Spraying concrete or mortar	SikaCem®, Sikacrete®-Gunite® ranges, and Sika MonoTop® systems	
		3.4 Replacing elements	Sika® bonding primers and Sika® concrete technology	
Principle 4	Structural strengthening Increasing or restoring the structural load bearing capacity of an element of the concrete structure.	4.1 Adding or replacing embedded or external reinforcing bars	Sikadur [®] range	
		4.2 Adding reinforcement anchored in pre-formed or drilled holes	Sika® AnchorFix® range, Sikadur® range of adhesives	
		4.3 Bonding plate reinforcement	Sikadur® adhesive systems combine with Sika® CarboDur° and SikaWrap®	
		4.4 Adding mortar or concrete	Sika [®] bonding primers, repair mortars and concrete technology	
		4.5 Injecting cracks, voids or interstices	Sika® Injection systems	
		4.6 Filling cracks, voids or interstices	Sika® Injection systems	
		4.7 Prestressing (post-tensioning)	Sika® CarboStress® system, Sika® cable grout	

Principle	Description	Method	Sika Solution
Principle 5	Physical resistance Physical resistance. Increasing resistance to physical or mechanical attack.	5.1 Coatings	Sikagard [®] reactive coatings range, Sikafloor [®] systems
		5.2 Impregnations	-
		5.3 Adding mortar or concrete	As for Methods 3.1, 3.2 and 3.3
Principle 6	Resistance to chemicals Increasing resistance	6.1 Coatings	Sikagard® and Sikafloor® reactive, coatings range
		6.2 Impregnations	
	of the concrete surface to deteriorations from chemical attack.	6.3 Adding mortar or concrete	As for Methods 3.1, 3.2 and 3.3

TABLE 2: PRINCIPLES AND METHODS RELATED TO STEEL REINFORCEMENT CORROSION

Principle	Description	Method	Sika Solution
Principle 7	Preserving or restoring passivity Creating chemical con- ditions in which the surface of the reinforce- ment is maintained in or is returned to a passive condition.	7.1 Increasing cover with additional mortar or concrete	Sika MonoTop®, SikaTop®, SikaCem®, Sikacrete®, and Sika® EpoCem® range
		7.2 Replacing contaminated or carbonated concrete	As for Methods 3.2, 3.3, 3.4
		7.3 Electrochemical realkalisation of carbonated concrete	Sikagard [®] range for post-treatment
		7.4 Realkalisation of carbonated concrete by diffusion	Sikagard [®] range for post-treatment
		7.5 Electrochemical chloride extraction	Sikagard® range for post-treatment
Principle 8	Increasing resistivity Increasing the electrical resistivity of the concrete.	8.1 Hydrophobic impregnations	Sikagard® range of hydrophobic impregnations
		8.2 Impregnations	Sikafloor [®] range of impregnations
		8.3 Coatings	As for Method 1.3
Principle 9	Cathodic control Creating conditions in which potentially catho- dic areas of reinforce- ment are unable to drive an anodic reaction.	9.1 Limiting oxygen content (at the cathode) by saturation or surface coating	Sika® FerroGard® admixtures and surface applied corrosion inhibitors, Sikagard® and Sikafloor® reactive coatings range, Sikadur®-32 reactive coatings
Principle 10	Cathodic protection	10.1 Applying an electrical potential	Sika® overlay mortars
Principle 11	Control of anodic areas Creating conditions in which potentially anodic cathodic areas of reinforcement are unable to take part.	11.1 Active coating of the reinforcement	SikaTop® Armatec®-110 EpoCem®, Sika MonoTop®-910 N
		11.2 Barrier coating of the reinforcement	Sikadur®-32
		11.3 Applying corrosion inhibitors in or to the concrete	Sika® FerroGard® admixtures and surface applied corrosion inhibitors

EN 1504-9 PRINCIPLE 1: PROTECTION AGAINST INGRESS

Protecting the concrete surface against liquid and gaseous ingress

Methods

A large amount of concrete damage is the result of the penetration of deleterious materials into the concrete, including both liquid and gaseous materials. The Principle 1 Protection Against Ingress deals with preventing this ingress and includes methods to reduce the concrete permeability and porosity of the concrete surfaces to these different materials.

The selection of the most appropriate method is dependent on different parameters, including the type of deleterious material, the quality of the existing concrete and its surface, the objectives of the repair or protection works and the maintenance strategy.

Sika produces a full range of impregnations, hydrophobic impregnations and specialized coatings for use in protecting concrete according to the Principles and Methods of EN 1504. Method 1.1 Hydrophobic Impregnation

Corresponding part of the Standards: EN 1504-2

Applications

Method 1.2 Impregnation

Corresponding part of the Standards: EN 1504-2

Method 1.3 Coating

Corresponding part of the Standards: EN 1504-2

Description	Main criteria	Sika Products (examples)
A hydrophobic impregnation is defined as the treatment of con- crete to produce a water-repellent surface. The pores and capillary network are not filled, but only lined with the hydrophobic material. This functions by reducing the surface tension of liquid water, pre- venting its passage through the pores, but still allowing each way water vapour diffusion, which is in accordance with standard good practice in building physics.	Penetration: Class I: <10 mm Class II: ≥10 mm Capillary absorption: w <0.1 kg/(m ² × √h) Drying rate coefficient	 Sikagard[®]-700 range Based on silane or siloxane hydrophobic impregnations Penetrate deeply and provide a liquid water repellent surface Sikagard[®]-706 Thixo (Class II) Sikagard[®]-705 L (Class II) Sikagard[®]-704 S (Class I) Sikagard[®]-740 W (Class I) Sikagard[®]-700 S (Class I)
An impregnation is defined as the treatment of concrete to reduce the surface porosity and to strengthen the surface. The pores and capillaries are then partly or totally filled. This type of treatment usually also results in a discontinuous thin film of 10 to 100 microns thickness on the surface. This serves to block the pore system to aggressive agents.	Penetration depth: ≥5 mm Capillary absorption: w <0.1 kg/(m ² × √h)	Sikafloor [®] -CureHard-24 Sodium silicate base Excellent abrasion and surface hardening Greater densification capacity Sikafloor [®] -CureHard-L1 Lithium silicate base Increased penetration and aesthetics Reduced application costs
Surface coatings are defined as materials designed to provide an improved concrete surface, for increased resistance or performance against specific external influences. Fine surface cracks with a total movement of up to 0.3 mm can be safely repaired, then sealed and their movement accommodated by the use of elastic, crack bridging coatings, which are also waterproof and carbonation resistant. This will accommodate thermal and dynamic movement in struc- tures subject to wide temperature fluctuation, vibration, or that have been constructed with inadequate or insufficient jointing details.	Carbonation resistance: Sd >50 m Capillary absorption: $w < 0.1 \text{ kg}/(\text{m}^2 \times \sqrt{h})$ Water vapour permeability: Class I: Sd <5 m Adhesion strength: Elastic: $\ge 0.8 \text{ N/mm}^2$ or $\ge 1.5 \text{ N/mm}^2$ (trafficking) Rigid: $\ge 1.0 \text{ N/mm}^2$ or $\ge 2.0 \text{ N/mm}^2$ (trafficking)	Sikagard®-680 S Acrylic resin, solvent dispersed Long-term concrete protection Sikagard®-690 W HD Polyurethane, water dispersed Long-term concrete protection Sikagard® Wallcoat T 2 part epoxy, water dispersed Tunnel protective coating Sikagard®-550 W Elastic Acrylic resin, water dispersed Concrete protection and crack-bridging Sikagard®-545 W Elastofill Acrylic resin, water dispersed Elastic system base coat Sikagard®-675 W Elastocolor Acrylic resin, water dispersed Concrete protection

EN 1504-9 PRINCIPLE 1: PROTECTION AGAINST INGRESS

Protecting the concrete surface against liquid and gaseous ingress (continued)

All concrete protection works must take ac-Methods Applications count of the position and size of any cracks and joints in the concrete. This means investigating Method 1.4 Surface banding of cracks their nature and cause, understanding the ex-Corresponding part of the Standards: None tent of any movement in the substrate and its effect on the stability, durability and function of the structure, as well as evaluating the risk of creating new cracks as a result of any remedial joint or crack treatment and repair. If the crack has implications for the integrity and safety of a structure, refer to Principle 4 Structural strengthening, Methods 4.5 and 4.6 Method 1.5 Filling of Cracks on Page 28/29. This decision must always be taken by the structural engineer and then the Corresponding part of the Standards: EN 1504-5 selected surface treatments can then be applied successfully. Method 1.6 Transferring cracks into joints Corresponding part of the Standards: None Method 1.7 Erecting of external panels Corresponding part of the Standards: None Method 1.8 Applying membranes Corresponding part of the Standards: None

Description	Main criteria	Sika Products (examples)
Locally applying a suitable material to prevent the ingress of aggressive media into the concrete.	No specific criteria	Sikadur®-Combiflex® System Extremely flexible Weather and water resistant Excellent adhesion
		Sika® SealTape-S ■ High elasticity ■ Waterproof
Cracks to be treated to prevent the passage of aggressive agents should be filled and sealed. Non-moving cracks – These are cracks that have been formed by	Classification of injection materials: D: ductile S: swelling	Waterproof Sealing of Joints/Cracks/Voids Class D: Sika® Injection-201/-203 Class S:
initial shrinkage for example, they need only to be fully exposed and repaired / filled with a suitable repair material.		Sika® Injection-29/-304/-305
Cracks to be treated to accommodate movement should be repaired so that a joint is formed to extend through the full depth of the repair and positioned to accommodate that movement. The cracks (joints) must then be filled, sealed or covered with a suitably elastic or flexible material. The decision to transfer a crack to the function of a movement joint must be made by a structural engineer.	No specific criteria	Sikaflex [®] PU and AT- ranges • One-component polyurethanes • High movement capability • Excellent durability Sikadur [®] -Combiflex [®] System • Extremely flexible • Weather and water resistant • Excellent adhesion
Protecting the concrete surface with external Panels. A curtain wall or similar external façade cladding system, protects the concrete surface from external weathering and aggressive materials attack or ingress.	No specific criteria	 SikaTack[®]-Panel System For the discrete or 'secret fixing' of Curtain wall façade systems One-component polyurethane
Applying a preformed sheet or liquid applied membrane over the concrete surface will fully protect the surface against the attack or ingress of deleterious materials. Fully bonded membranes limit sur- face damage to a minimum and due to the full bond, lateral water migration is prevented.	No specific criteria	SikaProof® fully bonded membrane Sikaplan® sheet membranes ■ Full surface waterproofing Sikalastic®-851 liquid membrane ■ Waterproofing ■ Particularly useful for complex details

EN 1504-9 PRINCIPLE 2: MOISTURE CONTROL

Adjusting and maintaining the moisture content in the concrete

In some situations, such as where there is a Methods Applications risk of further alkali aggregate reaction, the concrete structure has to be protected against Method 2.1 Hydrophobic Impregnation water penetration. Corresponding part of the Standards: EN 1504-2 This can be achieved by the use of different types of products including hydrophobic impregnations, surface coatings and electrochemical treatments. For many years, Sika has been one of the pioneers in concrete protection through the use of Method 2.2 Impregnation deeply penetrating silane and siloxane hydrophobic impregnations, plus durable acrylic and Corresponding part of the Standards: EN 1504-2 other resin based protective coatings. Several of these are also tested and approved for use in conjunction with the latest electrochemical treatment techniques. All of these Sika systems for the Method Method 2.3 Coating "Moisture Control" are fully in accordance with Corresponding part of the Standards: EN 1504-2 the requirements of EN 1504. Method 2.4 Erecting external panels Corresponding part of the Standards: None Method 2.5 Electrochemical treatment

Corresponding part of the Standards: None

Description	Main criteria	Sika Products (examples)
A hydrophobic impregnation is defined as the treatment of con- crete to produce a water-repellent surface. The pores and capillary network are not filled, but only lined with the hydrophobic material. This function by reducing the surface tension of liquid water, thus preventing its passage through the pores, but still allowing each way water vapour diffusion, which is in accordance with standard good practice in building physics.	Penetration: Class I: <10 mm Class II: \geq 10 mm Capillary absorption: w <0.1 kg/(m ² × \sqrt{h}) Drying rate coefficient	Sikagard [®] -700 range Based on silane/siloxane hydroph. impr. Penetrate deeply and provide a liquid Water repellent surface Sikagard [®] -706 Thixo (Class II) Sikagard [®] -705 L (Class II) Sikagard [®] -704 S (Class I) Sikagard [®] -740 W (Class I) Sikagard [®] -700 S (Class I)
An impregnation is defined as the treatment of concrete to reduce the surface porosity and to strengthen the surface. The pores and capillaries are then partly or totally filled. This type of treatment usually also results in a discon-tinuous thin film of 10 to 100 microns thickness on the surface. This serves to block the pore system to aggressive agents.	Penetration depth: ≥5 mm Capillary absorption: w <0.1 kg/(m ² × √h)	 Sikafloor®-CureHard-24 Sodium silicate base Excellent abrasion and surface hardening Greater densification capacity Sikafloor®-CureHard-LI Lithium silicate base Increased penetration and aesthetics Reduced application costs
Surface coatings are defined as materials designed to provide an improved concrete surface, for increased resistance or performance against specific external influences. Fine surface cracks with a total movement of up to 0.3 mm can be safely repaired, then sealed and their movement accommodated by crack bridging coatings which are also for waterproof and carbon- ation resistant.	Capillary absorption: w <0.1 kg/(m ² × √h) Water vapour permeability: Class I: Sd <5 m Adhesion strength: Elastic: ≥0.8 N/mm ² or ≥1.5 N/mm ² (trafficking) Rigid: ≥1.0 N/mm ² or ≥2.0 N/mm ² (trafficking)	Sikagard®-680 S Acrylic resin, solvent dispersed Long term concrete protection Sikagard®-690 W HD Polyurethane, water dispersed Long term concrete protection Sikagard® Wallcoat T 2 part epoxy, water dispersed Tunnel protective coating Sikagard®-550 W Elastic Acrylic resin, water dispersed Concrete protection and crack-bridging Sikagard®-545 W Elastofill Acrylic resin, water dispersed Elastic system base coat Sikagard®-675 W Elastocolor Acrylic resin, water dispersed Concrete protection
As long as the concrete surface is not exposed, no water can penetrate and the reinforcement can not corrode.	No specific criteria	 SikaTack[®]-Panel System For the discrete or 'secret fixing' of curtain wall facade systems One-component polyurethane
By applying an electric potential in the structure, moisture can be moved towards the negatively charged cathode area.	No specific criteria	This is a process

EN 1504-9 PRINCIPLE 3: CONCRETE RESTORATION

Replacing and restoring damaged concrete

The selection of the appropriate method of replacing and restoring concrete depends on a number of parameters including:

- The extent of damage (e.g. Method 3.1 Hand applied mortar, is more economic for limited damage)
- Congestion of rebar (e.g. Method 3.2 Recasting with concrete or mortar is usually to be preferred in the presence of heavily congested bars).

Methods

Method 3.1 Hand-applied mortar

Corresponding part of the Standards: EN 1504-3

Applications

Method 3.2 Recasting with concrete or mortar Corresponding part of the Standards: EN 1504-3



Description	Main criteria	Sika Products (examples)
Traditionally the localised repair of concrete defects and damage has been undertaken using hand-placed repair mortars. Sika provides an extensive range of pre-batched, hand-applied repair mortars for general repair purposes and also for very specific repair require-		
ments. These include lightweight mortars for overhead application and chemically resistant materials to protect against aggressive gases and chemicals.		Class R3: Sika® Rep range Extremely low shrinkage behavior Lightweight repair mortar
		Class R2: Sika® Rep range Fast setting repair mortar Corrosion inhibitor inside (FerroGard-Technology)
	Class R2: Sikadur®-43 HE range ■ Epoxy based filling mo ■ Non-shrink	Sikadur®-43 HE range ■ Epoxy based filling mortar
Typical recasting repairs, which are also frequently described as pour- able or grouting repairs, are employed when whole sections or larger areas of concrete replacement are required. These include the replace- ment of all, or substantial sections of, concrete bridge parapets and balcony walls etc.	Class R4 Class R3	Class R4: Sika MonoTop®-434 N One component Pourable Rapid hardening
This method is also very useful for complex structural supporting sections, such as cross head beams, piers and column sections, which often present problems with restricted access and congested reinforcement.		 SikaGrout[®]-212/214 High final strengths Expands during the plastic phase of curing Excellent flow characteristics
The most important criteria for the successful application of this type of product is its flowability and the ability to move around ob- structions and heavy reinforcement. Additionally they often have to be poured in relatively thick sections without problems of thermal shrinkage cracking. This is to ensure that they can fill the desired vol-		 Sikafloor®-82/-83 EpoCem® Epoxy modified cement mortar High performance characteristics Temporary moisture barrier

ume and areas completely, despite the restricted access or application points. Finally they must also harden to provide a suitably finished

surface, which is tightly closed and free of cracks.

EN 1504-9 PRINCIPLE 3: CONCRETE RESTORATION

Replacing and restoring damaged concrete (continued)

Selection of the concrete replacement / restoring method (continued)

- Site access (e.g. Method 3.3 Spraying concrete or mortar by the "dry" spray process will be more suitable for long distances between the repair area and the point of preparation)
- Quality control issues (e.g. Method 3.3 Sprayed concrete or mortar results in higher quality due to better compaction).
- Economic aspects (e.g. Method 3.4 replacement of the whole or part of the structure by precast concrete elements).

Methods

Method 3.3 Spraying concrete or mortar

Corresponding part of the Standards: EN 1504-3



Corresponding part of the Standards: None 3



	Description	Main criteria	Sika Products (examples)
	Spray applied materials have also been used traditionally for con- crete repair works. They are particularly useful for large volume concrete replacement, for providing additional concrete cover, or in areas with difficult access for concrete pouring or the hand place- ment of repairs.	Class R4 Class R3	Class R4: SikaCem® Gunit -133 High performance repair mortar Very dense, high carbonation resistance "Dry" spray mortar
Today in addition to traditional dry spray machines, there are also "wet spray" machines. These have a lower volume output, but also much lower rebound, plus they produce less dust than the dry spray machines. Therefore they can also be used economically for smaller		Sika MonoTop®-600 range High performance repair mortar Extremely low shrinkage behaviour Applied by hand or "wet" spray applied	
	or more sensitive repair areas, where there is restricted access, or in confined environments. The most important application criteria for sprayed repair materials are minimal rebound, plus high-build properties to achieve the re-		Class R3: Sikacrete®-103 Gunit one-component Contains silica fume "Dry" spray mortar
quired non-sag layer thickness. Application under dynamic load and minimal or easy finishing and curing, are also important due to their areas of use and the difficulties in access.		Sika MonoTop®-600 range Extremely low shrinkage behaviour Lightweight repair mortar Applied by hand or "wet" spray applied	
	In some situations it can be more economical to replace either the whole structure or part of it, rather than to carry out extensive repair works. In this situation, care needs to be taken to provide appropriate structural support and load distribution during the works, for example by using suitable bonding systems or agents to ensure this is maintained.	No specific criteria	System consisting of Sika® bonding primer and Sika® concrete technology Sika® bonding primers: SikaTop® Armatec®-110 EpoCem® Epoxy modified high performance Long open time
		Sikadur®-32 ■ Two part epoxy based ■ High strength characteristics	
		Sika [®] concrete technology: ■ Sika [®] ViscoCrete [®] range ■ Sikament [®] range	

EN 1504-9 PRINCIPLE 4: STRUCTURAL STRENGTHENING

Increasing or restoring the structural load capacity

Whenever there is a need for structural Methods Applications strengthening due to a change of the structures designation, or to an increase in the Method 4.1 Adding or replacing embedded structural load bearing capacity for example, or external reinforcing bars the appropriate analysis must be performed by a qualified structural engineer. Various Corresponding part of the Standards: None methods are available to achieve the necessary strengthening and these include: adding external support or embedded reinforcement, by bonding external plates, or by increasing the dimensions of the structure. The selection of the appropriate method is dependant on the different project parameters such as the type of structure, cost, site environment and conditions, plus access and Method 4.2 Adding reinforcement anchored in maintenance possibilities etc. pre-formed or drilled holes Corresponding part of the Standards: EN 1504-6 Sika has pioneered the development of many new materials and techniques in the field of structural strengthening. Since the early 1960's this has included the development of steel plate bonding and epoxy structural adhesives. In the 1990's Sika began working on the adaptation of these techniques using modern composite materials, particularly pultruded carbon fibre plates (Sika CarboDur®). Method 4.3 Bonding plate reinforcement Since then, Sika has further developed this technology by using unidirectional fabrics Corresponding part of the Standards: EN 1504-4 (SikaWrap®) based on several different fibre types (carbon, glass, etc.). Method 4.4 Adding mortar or concrete Corresponding part of the Standards: EN 1504-3 and EN 1504-4

Description	Main criteria	Sika Products (examples)
The selection of the appropriate size and configuration of such rein- forcement, plus the locations where it is to be fixed, must always be determined by the structural engineer.	No specific criteria	For embedded bars: Sikadur®-30 Structural adhesive High mechanical strength Excellent bond characteristics
The points for anchorages into the concrete should be de- signed, produced and installed in accordance with EN 1504 Part 6 and the relevant European Technical Approval Guide- line (ETAG-001). The surface cleanliness of the grooves or anchor holes cut in the concrete should be prepared to be in accordance with EN 1504 Part 10 Sections 7.2.2 and 7.2.3.	Pull-out: Displacement ≤0.6 mm at load of 75 kN Creep under tensile load: Displacement ≤0.6 mm after continuous loading	Sika AnchorFix®-3 ⁺ High performance epoxy adhesive Shrink-free hardening Sikadur®-42 Epoxy grout system Non-shrink
Structural strengthening by the bonding of external plates is carried	of 50 kN after 3 month Chlorid ion content: ≤0.05% Shear strength:	
out in accordance with the relevant national design codes and EN 1504-4. The exposed surfaces of the concrete that are to receive externally bonded reinforcement should be thoroughly cleaned and prepared. Any weak, damaged or deteriorated concrete must be removed and repaired, to comply with EN 1504 Part 10 Section 7.2.4 and Section 8. This must be completed prior to the overall surface preparation and plate-bonding application work being undertaken.	 ≥12 N/mm² E-Modulus in compression: ≥2000 N/mm² Coefficient of thermal expansion: ≤100 × 10-6 per K 	 Epoxy based adhesive for use with the carbon fibre reinforced Sika® CarboDur® system and traditional steel plate reinforcement. Sikadur®-330 Epoxy based adhesive used with
These methods and Sika systems are well documented in Principle 3 Concrete restoration. To ensure the necessary performance, these products also have to fulfill the requirements of EN 1504-3, class 3 or 4.	Mortar/Concrete: Class R4 or R3	SikaWrap® systems Repair mortars: Sika MonoTop®-600 range Sikafloor®-82/-83 EpoCem®
	Adhesives: Shear strength ≥6 N/mm²	Sikadur®-41 CF ■ Epoxy based patching mortar

EN 1504-9 PRINCIPLE 4: STRUCTURAL STRENGTHENING

Increasing or restoring the structural load capacity (continued)

Injecting and sealing cracks generally does not structurally strengthen a structure. However, for remedial work or when temporary overloading has occurred, the injection of low viscous epoxy resin based materials can restore the structure to its original structural condition.

The introduction of prestressed com-posite reinforcement for strengthening has now brought this technology to another level. This uses high strength, lightweight carbon fibre reinforced plates, plus curing times are reduced and the application conditions can be extended through innovative electrical heating of the adhesive.

These innovations serve to further demonstrate that Sika is the clear global leader in this field.

 Methods
 Applications

 Method 4.5 Injecting cracks, voids or interstices
 Corresponding part of the Standards: EN 1504-5
 Image: Corresponding part of the Standards: EN 1504-5

 Method 4.6 Filling cracks, voids or interstices
 Corresponding part of the Standards: EN 1504-5
 Image: Corresponding part of the Standards: EN 1504-5

 Method 4.7 Prestressing Method 4.7 Prestressing

Method 4.7 Prestressing - (post tensioning)

Corresponding part of the Standards: None



	Description	Main criteria	Sika Products (examples)
	The cracks should be cleaned and prepared in accordance with the guidelines of EN 1504 Part 10 Section 7.2.2. Then the most suitable Sika system for resealing and bonding can be selected to fully rein-	Classification of injection material: F: transmitting force / load	Sikadur®-52 Injection ■ Two-component epoxy resin ■ Low viscosity
	state the structural integrity.	transfer	Sika® Injection-201 Polyurethane resin Very low viscosity Insensitive to moisture
			Sika [®] Injection-451 ■ High strength structural epoxy resin ■ Very low viscosity
	When inert cracks, voids or interstices are wide enough, they can filled by gravity (pouring) or by using an epoxy patching	Classification of injection material: F: transmitting force / load transfer	Sikadur®-52 Injection Two-component epoxy resin Low viscosity
	mortar.		 Low viscosity Sika® Injection-451 High strength structural epoxy resin Very low viscosity
	Prestressing: with this method the system involves applying forces to a structure to deform it in such a way that it will withstand its	No specific criteria	Carbon fibre prestressing systems: Sika CarboStress® system
working loads more effectively, or with less total deflection. (Note:		Traditional banded prostrossing system	

to a structure to deform it in such a way that it will withstand its working loads more effectively, or with less total deflection. (Note: post-tensioning is a method of prestressing a poured in place concrete structure after the concrete has hardened).

Traditional bonded prestressing systems: SikaGrout®-300 PT

EN 1504-9 PRINCIPLE 5: PHYSICAL RESISTANCE

Increasing the concrete's resistance to physical and /or mechanical attack

Concrete structures are damaged by different Methods Applications types of physical or mechanical attack: Method 5.1 Coating Increased mechanical load Corresponding part of the Standards: EN Wear and tear from abrasion, such as on a 1504-2 floor (e.g. in a warehouse) Hydraulic abrasion from water and water borne solids (e.g. on a dam or in drainage / sewage channels) ■ Surface breakdown from the effects of freeze - thaw cycles (e.g. on a bridge) Sika provides all of the right products to repair all of these different types of mechanical and physical damage on all different types of concrete structure and in all different climatic and environ-mental conditions. Method 5.2 Impregnation Corresponding part of the Standards: EN 1504-2 Method 5.3 Adding mortar or concrete Corresponding part of the Standards: EN 1504-3

Description	Main criteria	Sika Products (examples)
Only reactive coatings are able to provide sufficient additional pro- tection for the concrete to improve its resistance against physical or	Abrasion (Taber-Test): mass-lost <3000 mg	Class II: Sikafloor®-21 PurCem®
mechanical attack.	Capillary absorption: w <0.1 kg/(m² × √h)	 For heavy to medium loading Abrasion and high chemical resistance Smooth flat wearing surface
	Impact resistance: Class I to Class III	Class II: Sikafloor®-263 SL/-264 SL
	Adhesion strength: Elastic: ≥0.8 N/mm ² or ≥1.5 N/mm ² (trafficking)	 Good chemical and mechanical resistance Excellent abrasion resistance Solvent free
	Rigid: ≥1.0 N/mm ² or ≥2.0 N/mm ² (trafficking)	Class II: Sikafloor®-2540 W Two part, water dispersed epoxy resin Good mechanical and chemical resis- tance
		Sikafloor®-390 N ■ High chemical resistance ■ Moderate crack-bridging capability
An impregnation is defined as the treatment of concrete to reduce the surface porosity and to strengthen the surface. The pores and capillaries are partly or totally filled. This type of treatment also usu- ally result in a discontinuous thin film of 10 to 100 microns thickness on the surface. Certain impregnations can react with some of the concrete constituents to result in higher resistance to abrasion and mechanical attack.	Abrasion (Taber-Test): 30% improvement in comparison to non impregnated sample	Sikafloor®-CureHard-24 Sodium silicate base Excellent abrasion and surface hardening Greater densification capacity
	Penetration depth: >5 mm	Sikafloor®-CureHard-LI ■ Lithium silicate base
	Capillary absorption: w <0.1 kg/(m² × √h)	 Increased penetration and aesthetics Reduced application costs
	Impact resistance: Class I to Class III	
The Methods to be used and suitable systems for this are defined in Principle 3 Concrete restoration and the products have to fulfill the requirements of EN 1504-3, Class R4 or R3. In some specific instanc- es products may also need to fulfill additional requirements such as resistance to hydraulic abrasion. The engineer must therefore deter- mine these additional requirements on each specific structure.	Mortar/Concrete: Class R4 Class R3	Class R4: Sika MonoTop®-600 range ■ Very low shrinkage ■ One component repair mortar
		Sikafloor®-82 /-83 EpoCem® ■ Epoxy modified cement mortar ■ High frost and deicing salt resistance
		Sika® Abraroc® ■ High mechanical strength ■ Excellent abrasion resistance
		SikaGrout [®] range ■ High performance levelling mortar ■ Excellent flow characteristics

EN 1504-9 PRINCIPLE 6: CHEMICAL RESISTANCE

Increasing the concrete's resistance to chemical attack

The chemical resistance requirements of a concrete structure and its surfaces are dependent on many parameters including the type and concentration of the chemicals, the temperatures and the likely duration of exposure, etc. Appropriate assessment of the risks is a prerequisite to allowing the correct protection strategy to be developed for any specific area.

Different types of protective coatings are available from Sika to provide full or short term chemical resistance, according to the type and degree of exposure.

Sika therefore provides a full range of protective coatings to protect concrete in all different chemical environments. These are based on many different resins and materials including: acrylic, epoxy, polyurethane silicate, epoxy-cement combinations, polymer modified cement mortars, etc.. Methods

Method 6.1 Coating


Corresponding part of the Standards: EN 1504-2 Applications



Corresponding part of the Standards: EN 1504-2

Method 6.3 Adding mortar or concrete

Corresponding part of the Standards: EN 1504-3



Description	Main criteria	Sika Products (examples)
Only high performance reactive coatings are able to provide suf- ficient protection to concrete and improve its resistance to chemical attack.	Resistance to strong chemical attack: Class I to Class III	Class I: Sikalastic®-8800 2 component polyurethane Chemical resistance and flexible crack
	Adhesion strength: Elastic: ≥0.8 N/mm ² or ≥1.5 N/mm ² (trafficking)	bridging Class II: Sikagard®-63 N
	Rigid: ≥1.0 N/mm ² or ≥2.0 N/mm ² (trafficking)	 Two part epoxy resin with good chemical and mechanical resistance Tightly cross-linked surface
		Sikafloor®-390 N ■ High chemical resistance ■ Moderate crack-bridging behaviour
		Class I: Sikafloor®-263 SL/-264 SL ■ Good chemical and mechanical resis- tance ■ Excellent abrasion resistance ■ Solvent free
		Class II: Sikafloor®-21 PurCem® For heavy to medium loading Abrasion and high chemical resistance Smooth flat wearing surface
An impregnation is defined as the treatment of concrete to reduce the porosity and to strengthen the surface. The pores and capillaries are then partly or totally filled. This type of treatment usually also results in a discontinuous thin film of 10 to 100 microns thickness on the surface. This therefore serves to block the pore system to aggres- sive agents.	Resistance to chemical attack after 30 days exposure	Refer to local availability

The Methods and systems required are defined in Principle 3, Concrete restoration. To be able to resist a certain level of chemical attack, cement based products need to be formulated with special cements and/or combined with epoxy resins. The engineer has to define these specific requirements on each structure. No specific criteria

Sikagard®-720 EpoCem®,

- Sikafloor®-81/-82/-83 EpoCem®
- Epoxy modified cement mortars

- Good chemical resistance
- Very dense and watertight

EN 1504-9 PRINCIPLE 7: PRESERVING OR RESTORINGL PASSIVITY

Treating or replacing concrete surrounding the reinforcement

Corrosion of the reinforcing steel in a concrete structure only happens when various condi-	Methods	Applications
tions are met: loss of passivity, the presence of oxygen and the presence of sufficient moisture in the surrounding concrete.	Method 7.1 Increasing cover with additional mortar or concrete.	
If one of these conditions is not met, then corrosion cannot occur. In normal conditions, the reinforcement steel is protected from the alkalinity surrounding the concrete cover. This alkalinity creates a passive film of oxide on the steel surface which protects the steel from corrosion.	Corresponding part of the Standards: EN 1504-3	
However, this passive film can be damaged due	Method 7.2 Replacing contaminated or car- bonated concrete.	
to the reduction of the alkalinity by carbonation when the carbonation front has reached the reinforcement steel. A break-down also occurs due to chloride attack. In both these instances, the protecting passivation is then lost. Differ- ent methods to reinstate (or to preserve) the passivity of the reinforcement are available.	Corresponding part of the Standards: EN 1504-3	
The selection of the appropriate method will depend on various parameters such as: the	Method 7.3 Electrochemical realkalisation of carbonated concrete	
reasons for the loss of passivation (e.g. due to carbonation or chloride attack), the extent of the damage, the specific site conditions, the repair and protection strategy, maintenance possibilities, costs, etc.	Corresponding part of the Standards: None	
	Method 7.4 Realkalisation of carbonated con- crete by diffusion	
	Corresponding part of the Standards: None	
	Method 7.5 Electrochemical chloride extraction	
	Corresponding part of the Standards: None	

Description	Main criteria	Sika Products (examples)
If the reinforcement does not have adequate concrete cover, then by adding cementitious mortar or concrete the chemical attack (e.g. from carbonation or chlorides) on the reinforcement will be reduced.	Carbonation resistance: Class R4 or R3 Compressive strength: Class R4 or R3 Adhesive bond: Class R4 or R3	Class R4: Sika MonoTop®-600 range Sikacrete®-103 Gunit SikaTop®-121/-122 Sikafloor®-82 EpoCem® Class R3: Sika® Rep range
Through removing damaged concrete and rebuilding the concrete cover over the reinforcement, the steel is again protected by the alka- linity of its surroundings.	Carbonation resistance: Class R4 or R3 Compressive strength: Class R4 or R3 Adhesive bond: Class R4 or R3	Class R4: Sika MonoTop®-600 range Sikacrete®-103 Gunit Class R3: Sika® Rep range Sika concrete technology for quality concrete replacement: Sika® ViscoCrete® Sikament®
Realkalisation of concrete structures by electrochemical treatment is a process performed by applying an electric current between the embedded reinforcement to an external anode mesh, which is embedded in an electrolytic reservoir, placed temporarily on the con- crete surface. This treatment does not prevent the future ingress of carbon dioxide. So to be effective on the long term, it also needs to be combined with appropriate protective coatings that prevent future carbonation and chloride ingress.	No specific criteria	For post-treatment: Sikagard®-720 EpoCem® For post-treatment: Sikagard®-680 S or Sikagard®-690 W HD
There is limited long term experience with this method. It requires the application of a very alkaline coating over the carbonated con- crete surface and the realkalisation is achieved by the slow diffusion of the alkali through the carbonated zone. This process takes a very long time and it is very difficult to control the right distribution of the material. After treatment, it is also always recommended to prevent further carbonation by applying a suitable protective coat- ing.	No specific criteria	For post-treatment: Sikagard®-720 EpoCem® For post-treatment: Sikagard®-680 S or Sikagard®-690 W HD
The electrochemical chloride extraction process is very similar in na- ture to cathodic protection. The process involves the application of an electrical current between the embedded reinforcement and an anode mesh placed at the outer surface of the concrete structure. As a result, the chlorides are driven out toward the surface. Once the treatment is completed, the concrete structure has to be protected with a suitable treatment to prevent the further ingress of chlorides (post treatment).	No specific criteria	For post-treatment: penetrating hydrophobic impregnation with Sikagard®-705 L or Sikagard®-706 Thixo plus protective coating Sikagard®-680 S or Sikagard®-690 W HD

EN 1504-9 PRINCIPLE 8: INCREASING RESISTIVITY

Increasing the electrical resistivity of the concrete to reduce the risk of corrosion

Principle 8 deals with increasing the resistivity of the concrete, which is directly connected to the level of moisture available in the concrete pores. The higher the resistivity, the lower is the amount of free moisture available in the pores.

This means that reinforced concrete with high resistivity will have a low corrosion risk.

Principle 8 deals with the increase of the concrete's electrical resistivity, therefore then covers almost the same Methods of repair as Principle 2 Moisture Control. Method 8.1 Hydrophobic Impregnation Corresponding part of the Standards: EN 1504-2

Applications

Method 8.2 Impregnation

Corresponding part of the Standards: EN 1504-2

Method 8.3 Coating

Corresponding part of the Standards: EN 1504-2



Description	Main criteria	Sika Products (examples)
A hydrophobic impregnation is defined as the treatment of con- crete to produce a water-repellent surface. The pores and capillary network are not filled, but only lined with the hydrophobic material. These function by reducing the surface tension of liquid water, thus preventing its passage through the pores, but still allowing each way water vapour diffusion, which is in accordance with standard good practice in building physics.	Penetration: Class I: <10 mm Class II: ≥10 mm Drying rate coefficient: Class I: >30% Class II: >10% Water absorption and resistance to alkali: absorption rate: <7.5% alkali solution: <10%	 Sikagard[®]-700 range Based on silane hydrophobic Penetrate deeply and provide a liquid- -water repellent surface Sikagard[®]-706 Thixo (Class II) Sikagard[®]-705 L (Class II) Sikagard[®]-704 S (Class I) Sikagard[®]-740 W (Class I)
An impregnation is defined as the treatment of concrete to reduce the surface porosity and to strengthen the surface. The pores and capillaries are then partly or totally filled. This type of treatment usually also results in a discontinuous thin film of 10 to 100 microns thickness on the surface. This serves to block the pore system to aggressive agents.	Penetration depth: ≥5 mm Capillary absorption: w <0.1 kg/(m ² × √h)	Sikafloor®-CureHard-24 Sodium silicate base Excellent abrasion and surface hardening Greater densification capacity Sikafloor®-CureHard-LI Lithium silicate base Increased penetration and aesthetics Reduced application costs
Surface coatings are defined as materials designed to provide an improved concrete surface, for increased resistance or performance against specific external influences. Fine surface cracks with a total movement of up to 0.3 mm can be safely repaired, then sealed and their movement accommodated by elastic, crack bridging coatings, which are also waterproof and carbonation resistant. This is to ac- commodate thermal and dynamic movement in structures subject to wide temperature fluctuation, vibration, or that have been con- structed with inadequate or insufficient jointing details.	Capillary absorption: w <0.1 kg/(m ² × \sqrt{h}) Water vapour permeability: Class I: Sd <5 m Class II: 5 m ≤Sd ≤50 m Class III: Sd >50 m Adhesion strength: Elastic: ≥0.8 N/mm ² or ≥1.5 N/mm ² (trafficking) Rigid: ≥1.0 N/mm ² or ≥2.0 N/mm ² (trafficking)	Sikagard®-680 S Acrylic resin, solvent dispersed Long term concrete protection Sikagard®-690 W HD Polyurethane, water dispersed Long term concrete protection Sikagard® Wallcoat T 2 part epoxy, water dispersed Tunnel protective coating Sikagard®-550 W Elastic Acrylic resin, water dispersed Concrete protection and crack-bridging Sikagard®-545 W Elastofill Acrylic resin, water dispersed Elastic system base coat Sikagard®-675 W Elastocolor Acrylic resin, water dispersed Concrete protection

EN 1504-9 PRINCIPLE 9: CATHODIC CONTROL

Preventing corrosion of the steel reinforcement

Principle 9 relies upon restricting the access of oxygen to all potentially cathodic areas, to the point when corrosion is prevented.

An example of this is to limit the available oxygen content by the use of coatings on the steel surface

Another is the application of an inhibitor in sufficient quantities, that can form a film on the steel surface which acts as a barrier to block access to oxygen.

Methods

Method 9.1 Limiting oxygen content (at the cathode) by surface saturation and surface coating.

Corresponding part of the Standards: None

Application



EN 1504-9 PRINCIPLE 10: CATHODIC PROTECTION

Preventing corrosion of the steel reinforcement

Principle 10 refers to cathodic protection systems. These are electrochemical systems which decrease the corrosion potential to a level where the rate of the reinforcing steel dissolution is significantly reduced. This can be achieved by creating a direct electric current flow from the surrounding concrete to the reinforcing steel, in order to eliminate the anodic parts of the corrosion reaction. This current is provided by an external source (Induced Current Cathodic Protection), or by creating a galvanic current through connecting the steel to a less noble / more reactive metal (galvanic anodes e.g. zinc).

Methods

Method 10.1 Applying an electrical potential.

Corresponding part of the Standards: None

Application



Description	Main criteria	Sika Products (examples)
Creating conditions in which any potentially cathodic are of the reinforcement are unable to drive an anodic react		– Corrosion inhibitors: Sika® FerroGard®-901 (admixture)
Although not mention on the standard as method 9.1, in (added to the concrete as admixtures or surface applied ened concrete as an impregnation) form a continious filr surface of the steel reinforcement which acts as a barrie	hibitors corrosion inhibitor at the on the hard- rebar level in the presence of n on the chlorides.	 Sika® FerroGard®-903 Plus (surface applied) Amino alcohol based inhibitors Long term protection and durability Economic extension of the service life of reinforced concrete structures

Description	Main criteria	Sika Products (examples)
In Induced Current Cathodic Protection, the current is supplied by an external electrical source and is distributed in the electrolyte via auxiliary anodes (e.g. mesh placed on top of and connected to the reinforcing steel). These auxiliary anodes are generally embedded in a mortar in order to protect them from degradation. To work ef- ficiently the system requires the surrounding mortar to have a resis- tivity low enough to allow sufficient current transfer.	Resistiviy of the mortar: according to local require-	Mortars for embedded cathodic protection mesh:
	ments.	Spray applied mortar: Sika MonoTop®-412 N ■ Low shrinkage ■ Sufficient resistivity
		Levelling mortar: Sikafloor® Level-30 ■ Self levelling ■ Sufficient resistivity

EN 1504-9 PRINCIPLE 11: CONTROL OF ANODIC AREAS

Preventing corrosion of the steel reinforcement

In considering the control of anodic areas to prevent corrosion with Principle 11, it is important to understand that

particularly in heavily chloride contami-nated structures, spalling due to rein-forcement corrosion happens first in areas of low concrete cover. Additionally it is also important to protect repaired areas from the future ingress of aggres-sive agents (carbonation, chlorides).

A protective cement slurry can be applied directly on the reinforcement after appropriate cleaning, to prevent further steel dissolution at the anodic areas.

Additionally, to protect against the formation of incipient anodes in the areas surrounding the patch repairs, a corrosion inhibitor can be applied to migrate through the concrete and reach the reinforcement, where it forms a barrier, also protecting the anodic zones.

Note: Dual function inhibitors such as Sika® FerroGard® also protect the cathodic areas simultaneously.

Methods

Method 11.1 Active coating of the reinforcement

Corresponding part of the Standards: EN 1504-7

Method 11.2 Barrier coating of the reinforcement

Corresponding part of the Standards: EN 1504-7

Method 11.3 Applying corrosion inhibitors in or to the concrete.

Corresponding part of the Standards: None



Description	Main criteria	Sika Products (examples)	
These coatings contain active pigments that can function as an in- hibitor or/and provide a passive environment due to their alkalinity. Although care must be taken to apply them properly, they are less sensitive to application defects than barrier coatings.	Compliance with EN 1504-7	Cement based: Sika MonoTop®- 610 I-component corrosion protection Good resistance to water and chloride penetration	
		 Epoxy modified cement based: SikaTop® Armatec®-110 EpoCem® High density, suitable for demanding environments Excellent adhesion to steel and concrete 	
These barrier coatings work by completely isolating the reinforcement from oxygen or water. Therefore they require higher levels of surface preparation and application control. This is because they can only be effective if the steel is completely free from corrosion and fully coated without any defects – this can be very difficult to achieve in site con- ditions. Any effective reduction in the bonding of the repair material to the treated reinforcement should also be considered.	Compliance with EN 1504-7	Epoxy based: Sikadur®-32 • Low sensitivity to moisture • Very dense, no chloride penetration	
Applying corrosion inhibitors to the concrete surface, they diffuse to the reinforcement and form a protective layer on the surface of the bars. These corrosion inhibitors can also be added as admixtures to the repair mortar or concrete that is used for the concrete reinstate-	Sika recommendation of: >100 ppm (parts per million) concentration of corrosion inhibitor at the	Corrosion inhibitors: Sika® FerroGard®-901 (admixture) Sika® FerroGard®-903 Plus (surface applied)	
	These coatings contain active pigments that can function as an in- hibitor or/and provide a passive environment due to their alkalinity. Although care must be taken to apply them properly, they are less sensitive to application defects than barrier coatings.	These barrier coatings work by completely isolating the reinforcement Compliance with EN 1504-7 These barrier coatings work by completely isolating the reinforcement from oxygen or water. Therefore they require higher levels of surface preparation and application ontrol. This is because they can only be effective if the steel is completely free from corrosion and fully coated without any defects - this can be very difficult to achieve in site conditions. Any effective reduction in the bonding of the repair material to the treated reinforcement should also be considered. Compliance with EN 1504-7 Applying corrosion inhibitors to the concrete surface, they diffuse to the treated reinforcement and form a protective layer on the surface of the surface or orosion inhibitors to the concrete surface, they diffuse to the repair mortar or concrete that is used for the concrete reinstate- Sika recommendation of: >100 ppm (parts per materia)	

 Economic extension of the service life of reinforced concrete structures

SUMMARY FLOW CHART

Phases of the correct Concrete Repair and Protection Procedure in accordance with European Standards EN 1504

THE PHASES OF CONCRETE REPAIR AND PROTECTION PROJECTS IN ACCORDANCE WITH EN 1504 PART 9

Information about the Structure	Process of Assessment	Management Strategy
 History of structure Review documentation Condition survey 	 Defect diagnosis Analysis results Root cause identification Structural assessment 	 Repair options Select Principles Select Methods Health and safety issues
EN 1504-9, Clause 4, Annex A	EN 1504-9, Clause 4, Annex A	EN 1504-9, Clauses 5 and 6, Annex A

RELATED PAGES IN THIS BROCHURE

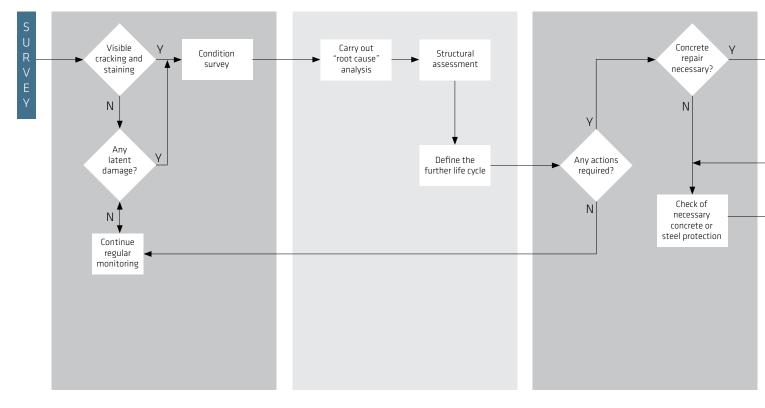
See more details on page 6

42

See more details on page 8/9

See more details on page 44 - 47

FLOW CHART OF CONCRETE REPAIR AND PROTECTION PROCEDURE WITH THE SIKA SYSTEMS

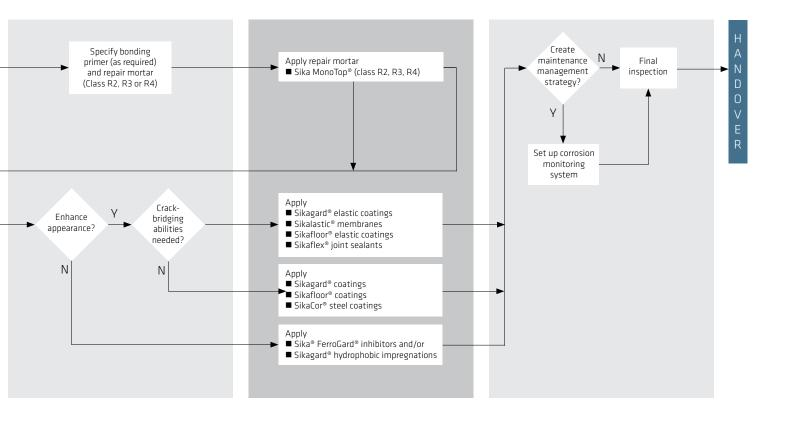


> Design of Repair Work	Repair Work	Acceptance of Repair Work
 Definition of performance Substrate preparation Products Application Specifications Drawings 	 Final product selection Equipment selection Health and safety assessment QA/QC definition 	 Acceptance of testing Acceptance of finishing Final documentation Maintenance strategy
EN 1504 Parts 2–7 and EN 1504-9, Clauses 6, 7 and 9	EN 1504-9, Clause 9 and 10 and EN 1504-10	EN 1504-9, Clause 8 and EN 1504-10

See more details on page 14 - 41

See more details on page 48/49

See more details on page 7



SELECTION OF THE METHODS TO BE USED FOR CONCRETE REPAIR

In the matrix tables below the most common defects and damage of concrete structures and their possible repair methods are listed. This list is intended to be indicative rather than exhaustive. The repair proposals must be customised according to the specific conditions on each project. Deviations from this matrix of outline recommendations are therefore possible and these must be determined individually for each situation. The numbers indicated in the tables are reference to the relevant Principles and Methods defined in EN 1504-9.

DAMAGE TO CONCRETE

Concrete defects/damage	Minor damage	Medium damage	Heavy damage
Concrete racks	1.5 Filling of cracks	1.5 Filling of cracks 1.6 Transferring cracks	4.5 Injecting cracks, voids or interstices
		into joints	4.6 Filling cracks, voids or interstices
Concrete spalling due	3.1 Hand applied mortar	3.1 Hand applied mortar	3.2 Recasting with concrete or
to mechanical impact	and	3.2 Recasting with concrete	mortar
	4.4 Adding mortar or concreter	or mortar	3.3 Spraying concrete or mortar
		3.3 Spraying concrete or mortar	
Structural damage from overloading or earthquake	3.1 Hand applied mortar	3.1 Hand applied mortar and	3.3 Spraying concrete or mortar and
		4.1 Adding or replacing	4.3 Bonding plate einforcement
		embedded or external reinforcing bars	3.2 Recasting with concrete or mortar
		3.1 Hand applied mortar	and
		and 4.2 Adding reinforcement	 4.7 Prestressing (post- tensioning)
		anchored in pre-formed or drilled holes	3.4 Replacing elements
Scaling from Freeze/Thaw	5.1 Coating (cement based)	5.1 Coating (cement based)	5.3 Adding mortar or concrete
action		5.3 Adding mortar or concrete	
Damage from chemical attack	6.1 Coating (cement based)	6.1 Coating (cement based)	6.3 Adding mortar or concrete
		6.3 Adding mortar or concrete	3.2 Recasting with concrete or mortar
			3.3 Spraying concrete or mortar

Minor damage: local damage, no influence on load capacity

Medium damage: local to significant damage, slight influence on load capacity

Heavy damage: extensive and large-scale damage, strong influence on load capacity

DAMAGE DUE TO REINFORCEMENT CORROSION

Concrete defects/damage	Minor damage	Medium damage	Heavy damage
Concrete spalling due to carbonation	3.1 Hand applied mortar	3.1 Hand applied mortar	3.2 Recasting with concrete or mortar
		3.2 Recasting with concrete or mortar	and 4.1 Adding or replacing
		3.3 Spraying concrete or mortar	embedded or external reinforcing bars
			3.3 Spraying concrete or mortar and
			4.2 Adding reinforcement anchored in pre-formed or drilled holes
			7.2 Replacing contaminated or carbonated concrete
Reinforcement corrosion due 3.1 H to chlorides	3.1 Hand applied mortar	3.1 Hand applied mortar	3.4 Replacing elements
		3.2 Recasting with concrete or mortar	7.2 Replacing contaminated or carbonated concrete
		3.3 Spraying concrete or mortar	and 4.1 Adding or replacing embedded or external reinforcing bars
			 7.2 Replacing contaminated or carbonated concrete and 4.2 Rending plate reinforcement
Stray electrical currents	3.1 Hand applied mortar	3.2 Recasting with concrete	4.3 Bonding plate reinforcement 3.2 Recasting with concrete or
Stray electrical currents	3.1 Recasting with concrete or	or mortar	mortar
	mortar	3.3 Spraying concrete or mortar	and 4.2 Adding reinforcement
			anchored in pre-formed or drilled holes
			3.3 Spraying concrete or mortar and
			4.1 Adding or replacing embedded or external reinforcing bars

SELECTION OF THE METHODS TO BE USED FOR CONCRETE AND REINFORCEMENT PROTECTION

The overall protection required for concrete structures as well as that required for their embedded steel reinforcement, is dependent on the type of structure, its environmental exposure and location, its use and the selected maintenance strategy. Therefore protection proposals should be adapted to individual structures, their specific conditions and their specific requirements. Deviations from these outline recommendations are therefore possible and should always be determined on each individual project. The prefix numbers in the following tables are the references of the relevant Principles and Methods of EN 1504-9.

PROTECTION TO CONCRETE

Protection requirements	Minimal level	Medium level	Demanding level
Cracks	1.1Hydrophobic impregnation1.3Coating	1.1Hydrophobic impregnation1.3Coating (elastic)	 1.1 Hydrophobic impregnation and 1.3 Coating (elastic)
			1.8 Applying sheet or liquid membranes
Mechanical impact	5.2 Impregnation	5.1 Coating	5.3 Adding mortar or concrete
Freeze/Thaw action	2.1 Hydrophobic impregnation	5.2 Hydrophobic impregnation	1.1 Hydrophobic impregnatior
2.2	2.2 Impregnation	2.3 Coating	and 5.1 Coating
			5.3 Adding mortar or concrete
Alkali aggregate reactions	2.1 Hydrophobic impregnation	5.2 Hydrophobic impregnation	2.1 Hydrophobic impregnatior
(AAR)	2.3 Coating	2.3 Coating (elastic)	and 2.3 Coating (elastic)
			1.8 Applying sheet or liquid membranes
Chemical attack	6.2 Impregnation	6.3 Adding mortar or concrete	6.1 Coatings (reactive)

Minimal level: slight concrete defects and/or short-term protection

Medium level: moderate concrete defects and/or middle-term protection

High level: extensive concrete defects and/or long-term protection

Protection requirements	Minimal level	Medium level	Demanding level
Carbonation	1.1 Applying corrosion inhibitors in or to the concrete	 1.3 Coating 7.3 Electrochemical realkalisation of carbonated concrete 7.4 Realkalization of carbonated concrete by diffusion 	 11.3 Applying corrosion inhibitors in or to the concrete and 1.3 Coating 7.3 Electrochemical realkaliza- tion of carbonated concrete and 1.3 Coating
Chlorides	1.1Hydrophobic impregnation1.2Impregnation	 11.3 Applying corrosion inhibitors in or to the concrete and 1.1 Hydrophobic impregnation 11.3 Applying corrosion inhibitors in or to the concrete and 1.3 Coating 	 7.5 Electrochemical chloride extraction and 1.3 Coating 7.5 Electrochemical chloride extraction and 11.2 Barrier coating of the reinforcement 10.1 Applying an electrical potential
Stray electrical currents	If disconnection of the electrical current is not possible: 2.2 Impregnation	If disconnection of the electrical current is not possible: 2.5 Electrochemical treatment and 2.3 Coating	If disconnection of the electrical current is not possible: 10.1 Applying an electrical potential

PROTECTION TO REINFORCEMENT

SIKA PRODUCTS AND SYSTEMS

The Independent Assessment and Approvals of Sika Products and Systems, plus Testing and Proof Statements in Accordance with the Requirements of EN 1504

Sika uses specific in-house and independent testing and assessment criteria to evaluate all of its products and systems for concrete repair and protection, which are fully in accordance with the requirements of the appropriate parts and sections of European Standards EN 1504 (Parts 2 – 7). The Sika Product and System Testing and Assessment criteria for these concrete repair and protection materials are as follows:

FOR CONCRETE REPAIRS

Protecting exposed reinforcement

- Bond strength to steel and concrete
- Corrosion protection
- Permeability to water
- Permeability to water vapour
- Permeability to carbon dioxide
- Chloride permeability

Levelling the profile and filling surface pores

- Bond strength
- Permeability to carbon dioxide
- Permeability and absorption of water
- ∎ etc.

Replacing damaged concrete

- Bond strength
- Compressive and flexural strengths
- Permeability to water
- Elastic modulus (stiffness)
- Restrained shrinkage
- Thermal compatibility
- ∎ etc.

FOR CONCRETE PROTECTION

Moisture control with hydrophobic impregnations

- Penetration depth
- Water absorption
- Alkali resistance
- Water vapour permeability
- Freeze / thaw resistance
- Chloride penetration


Rigid protective coatings

- Bond strength
- Cross-cut test
- Permeability to carbon dioxide
- Permeability to water vapour
- UV light resistance
- Alkaline substrate resistance
- Freeze/thaw resistance
- Fire behavior
- ∎ etc.

Elastic protective coatings

- Crack-bridging ability
 - Statically
 - Dynamically
- At low temperatures (–20 °C /-4 °F)
- Bond strength
- Cross-cut test
- Permeability to carbon dioxide
- Permeability to water vapour
- UV light resistance
- Alkaline substrate resistance
- Freeze / thaw resistance
- Fire behavior
- etc.














PERFORMANCE CRITERIA

Product and System Performance

There are functional and performance requirements which must be met by both the individual products as components of a system and the system functioning together as a whole.

Practical Application Criteria of the Performance

In addition to their performance in place on the structure, it is also essential to define and then test the application characteristics and properties of the products. At Sika we ensure that these are in accordance with the guidelines of EN 1504 Part 10, but additionally we also ensure that Sika products can all be applied practically on site and in all of the differing climatic conditions that will be encountered around the world.

For example:

Sika repair mortars must be suitable for use in differing thicknesses, areas and volumes of repair, which need to be applied in as few layers as possible. They must then rapidly become weather resistant.

Equally Sikagard[®] coatings must have adequate viscosity and the right thixotropic properties at different temperatures, in order to obtain the desired wet and dry film thicknesses. This should be achieved in the minimum number of coats, plus they must also achieve adequate opacity and become weather resistant quickly.

QUALITY ASSURANCE



Quality Control in Production

It is also necessary for any product or system to meet well defined Quality Assurance and Quality Control standards in production. Contained in European Standard EN 1504 Part 2 to 7 are the relevant requirements for quality control in the production plant. In addition to these requirements, compulsory in Europe, Sika is accredited to ISO 9001 in all production facilities throughout the world.



Quality Control on Site

More and more important repair work requires an established Quality Assurance plan. With knowledge in quality management, Sika can help the contractor to work out and prepare the relevant procedures to comply with all these requirements

EN 1504-10 gives guidance regarding the relevant Quality Control to be carried out on site. Sika also publishes product and system specification details together with method statements for applying the product on site. Quality Control Procedures and checklists

are available to support the site supervisor and overall management of concrete repair and protection projects.





ASSESSMENTS OF SIKA PRODUCTS AND SYSTEMS

Additional Performance Testing and the Extensive Independent Durability

CONCRETE REPAIRS

The "Baenziger Block" for Mortar Testing

There are many reported causes of premature failures in repair mortar, but one of the most common is cracks forming in the material. For a long time Sika has recognised this issue and developed a practical test procedure to push performance limits and improve product quality.

The "Baenziger Block" has now been assessed as the optimal specification and configuration for evaluating the sensitivity of repair materials by the USA Department of the Interior CREE Programme.



The unfilled "Baenziger Block".



Filled "Baenziger Block" with crack sensitive Mortar.



Mortar with good crack behavior

RECLAMATION Managing Water in the West

Concrete Regist Englatering Experimental Program (CLELEY) Development of a Test Method to Evaluate Cracking Tendency of Repair Materials, Phase I Report Reserved Report

-	
U.S. Department of the Interior Bureau of Reclamation Denver, Colorado	March 2005

Sika advanced repair mortar product performance testing

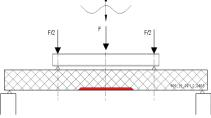
The "Baenziger Block" for concrete repair mortars testing allows direct comparisons and measurements of performance between products, production methods, production facilities and application conditions everywhere in the world.


This Sika innovation allows:

- Direct comparison worldwide
- \blacksquare Application horizontal, vertical and overhead
- Realistic site dimensions
- Additional lab testing by coring
- Shrinkage and performance crack testing

Testing Product Application under Dynamic Load Application for installation and perfor-mance testing of

repair mortars under live dynamic loading.





The Real Proof on Real Structures – Independent Evaluation of Completed Projects



A major international study of completed repair projects by inspection, testing and review was undertaken in 1997 by leading independent consultants and testing institutes.

This involved more than twenty major buildings and civil engineering structures in Norway, Denmark, Germany, Switzer-land and the United Kingdom which were repaired and protected with Sika systems between 1977 and 1986. These were re-inspected and their condition and the repair systems' performance assessed after periods from 10 to 20 years by leading consultants specializing in this field.

The excellent condition of the structures and the materials performance reports

that were the conclusions of these engineers, provide a clear and unequivocal testimony for Sika's concrete repair and protection products. They also confirm Sika's pioneering work in the early development of the modern, systematic approach to concrete repair and protection.

These reports are available in a printed Sika reference document "Quality and Durability in Concrete Repair and Protection".

CONCRETE PROTECTION


Testing the Performance of Corrosion Inhibitors Sika has introduced Surface Applied Corrosion Inhibitors in 1997.

Since then, millions of square metres of reinforced concrete have been protected from corrosion all over the world. Sika® FerroGard®-903+ covers the Principle 9 (Cathodic control) and Principle 11 (Anodic control). Since this introduction many studies have confirmed the efficiency of the corrosion protection afforded by this technology.

The latest international reports, amongst many available from leading institutions worldwide, are from the University of Cape Town South Africa, showing its efficiency in carbonated structures. From the Building Research Establishment (BRE) showing the effectiveness of Sika® FerroGard® -903+ applied as a preventative measure in a heavily chloride contaminated environment. This performance was monitored and evaluated over a 2,5 year programme (BRE 224-346A)

Additionally there is the European SAMARIS project begun in 2002 which forms part of the major European Community research project: Sustainable and Advanced Materials for Road Infrastructure). This was set up to investigate innovative techniques for the maintenance of RC structures.

These reports all concluded that when the appropriate conditions are met, Sika® FerroGard®-903+ is a cost-effective method of corrosion mitigation.

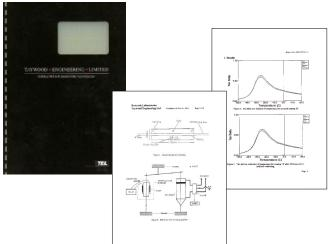


Additional Test Procedure for Hydrophobic Impregnations

In addition to the European Standard EN 1504-2, the penetration performance of hydrophobic impregnations in concrete is tested by measuring the water absorption in the depth profile of concrete (e.g. on concrete cores from the top surface till 10 mm depth). Therefore the maximum penetration depth and effectiveness could be determined. On that penetration limit, the exact quantity of the active ingredient in the concrete is measured in the laboratory by FT-IR analysis. This value reflects the minimum content of hydrophobic particles and can therefore also be used for quality control on site.



Accelerated Weathering testing



- Sikagard[®] products are tested for their performance as anti-carbonation and water vapour diffusible coatings, both when freshly applied and also after up to 10 000 hours of accelerated weathering (equivalent to in excess of 15 years atmospheric exposure). Only this type of practically applied laboratory testing can give a true and complete picture of a product and its long-term performance.
- Sikagard[®] crack-bridging coating products and systems are tested to confirm their dynamic performance at low temperatures down to -20 °C.
- Sikagard[®] coatings will therefore continue to perform long after many other so-called "protective" coatings have ceased to provide any effective protection.

EXAMPLES OF TYPICAL CONCRETE DAMAGE AND ITS REPAIR AND **PROTECTION WITH SIKA SYSTEMS**



COMMERCIAL BUILDINGS

14	5/	
5		
	-4	
	-	

Waterproofing layer: Sikalastic-851

Sikadur[®] Combiflex[®] System

BRIDGES

Issues:	Sika Solutions:*	lssues:	Sika Solutions:*
Concrete Spalling	Applying concrete or repair mortar by Hand or Spray (Sika MonoTop®-352 N) Admixtures for concrete with Sikament	Concrete Spalling	Applying concrete or repair mortar by Hand or Spray Sika MonoTop®-412 N or SikaCem®-Gunit 133
Exposed Steel	Protect the rebars from corrosion Sika MonoTop®-910 N		Admixtures for concrete with Sika® Visco- Crete®
Embedded Steel	Protection of the reinforcement by applying corrosion inhibitors Sika® FerroGard®-903 Plus	Exposed Steel	Protect the rebars from corrosion SikaTop® Armatec®-110, EpoCem®, Sika- dur®-32 for highly corrosive environments
Cracks	For non moving cracks Sika MonoTop®-723 N For fine surface cracks Sikagard®-550 Elastoflex W	Embedded Steel	Protection of the reinforcement by applying corrosion inhibitors Sika® FerroGard®-903 Plus
		Cracks	For non-moving cracks
Concrete protection	Coatings to protect the concrete Sikagard®-675 Color W Sikagard®-740 W		Sika MonoTop®-723 N For fine surface cracks Sikagard®-550 W Elastic Cracks more than 0.3 mm wide Sikadur®-52 Injection
Joints	Sikaflex [®] -AT Connection		
* Additional Sika solutions are also possible, please refer to specific documentation or contact our Technical Service Departments for advice.		Concrete protection	Coatings to protect the concrete Sikagard®-680 S / Sikagard®-690 W HD Sikagard®-706 Thixo

Joints

REFURBISHMENT THE REPAIR AND PROTECTION OF REINFORCED CONCRETE WITH SIKA - IN ACCORDANCE WITH EN 1504







CHIMNEYS AND COOLING TOWERS

Issues:	Sika Solutions:*		
Concrete Spalling	Applying concrete or repair mortar by Hand or Spray Sika MonoTop®-412 NFG or SikaCem®-Gunit 133 Admixtures for concrete with Sika® Visco- Crete®		
Exposed Steel	Protect the rebars from corrosion SikaTop [®] Armatec [®] -110 EpoCem [®] for highly corrosive environments		
Embedded Steel	Protection of the reinforcement by applying corrosion inhibitors Sika® FerroGard®-903 Plus		
Cracks	For non-moving cracks Sikagard®-720 EpoCem® For fine surface cracks Sikagard®-550 Elastoflex W Cracks more than 0.3 mm wide Sika® Injection-451		
Concrete protection	Coatings to protect the concrete Sikagard®-720 EpoCem® Sikagard®-680 S / Sikagard®-690 W HD SikaCor® EG 5 (official aircraft warning colours)		
loints	Sikadur® Combiflex® System		

SEWAGE TREATMENT PLANTS

lssues:	Sika Solutions:*
Concrete Spalling	Applying concrete or repair mortar by Hand or Spray Sika MonoTop®-412 N Admixtures for concrete with Sika® Visco- Crete®
Exposed Steel	Protect the rebars from corrosion SikaTop® Armatec®-110 EpoCem® Sikadur®-32 for highly corrosive environ- ments
Cracks	For non-moving cracks Sikagard®-720 EpoCem® For fine surface cracks Sikafloor®-390 Thixo Cracks more than 0.3 mm wide Sika® Injection-201 Sikalastic®-8800
Concrete protection	Coatings to protect the concrete Sikagard®-720 EpoCem® SikaCor® Poxitar F / Sikagard®-63 N
Abrasion	Sika® Abraroc®
Joints	Sikadur® Combiflex® System

SIKA AND THE INTERNATIONAL CONCRETE REPAIR INSTITUTE (ICRI)

SIKA AS WELL AS THE INTERNATIONAL CONCRETE REPAIR INSTITUTE (ICRI) share the same goal: To achieve excellence in concrete renovation projects through innovative products and systems, outstanding customer advice and trainings worldwide.

INTERNATIONAL CONCRETE REPAIR INSTITUTE



The International Concrete Repair Institute (ICRI) was formed in 1988 as the International Association of Concrete Repair Specialists, by a group of pioneers who raised concerns over the proliferation of unqualified contractors entering the industry and the lack of standards and guidelines for concrete repair.


Since that time, ICRI has grown into a 2000-member strong international association devoted solely to concrete repair and restoration.

ICRI Mission Statement:

THE MISSION OF THE INTERNATIONAL CONCRETE REPAIR INSTITUTE IS TO BE A LEADING RESOURCE FOR EDUCATION AND INFORMATION TO IMPROVE THE QUALITY OF REPAIR, RESTORATION, AND PROTECTION OF CONCRETE AND OTHER STRUCTURES IN ACCORDANCE WITH CONSENSUS CRITERIA.

The philosophy of the group is that if the quality of work is improved, and purchasers of repair services feel that they are obtaining a durable product, the demand for their products and services will increase and the image of the concrete repair industry will be elevated. From its inception, the organization has strived on include the interests of contractors, engineers, and manufacturers in every aspect of its operations. The object is to bring together those who are truly interested in improving the concrete repair industry and use their concerted efforts to bring about meaningful change. Every attempt is made to ensure equitable representation for all in the organization's leadership, committee representation and the dissemination of technical expertise.

Obviously focussed in the North American market, ICRI is nevertheless well known inter-nationally especially in Latin America, Middle East, South East Asia and Pacific. This asso-ciation like Sika strives to improve the quality of the repair works in the refurbishment business.



ICRI AWARDS PROGRAM

ICRI awards program honors and recognizes outstanding projects in the concrete repair industry since 1997. With 84 ICRI awards in 16 years Sika is the company with the most concrete repair projects awarded by the International Concrete Repair Institute (ICRI).





ALSO AVAILABLE FROM SIKA



FOR MORE REFURBISHMENT INFORMATION:



REFORBISHMENT SIKA TECHNOLOGIES AND SOLUTIONS FOR WASTE WATER TREATMENT PLANTS

WE ARE SIKA

Sika is a specialty chemicals company with a leading position in the development and production of systems and products for bonding, sealing, damping, reinforcing and protecting in the building sector and the motor vehicle industry. Sika's product lines feature concrete admixtures, mortars, sealants and adhesives, structural strengthening systems, industrial flooring as well as roofing and waterproofing systems. Now in Ethiopia we finalize the establishment of our factory at Welete, Alemgena to produce full range of Admixture, Waterproofing, Sealing & Bonding, Refurbishment, Flooring and Roofing products. Beside production facility, Sika Abyssinia incorporates a full R&D and QC laboratory as well as a training center for customers and employees. We also supply products from Sika Djibouti FZE for which are not produce locally.

SIKA SOLUTIONS FOR BRIDGES

We create a close relationship with our customers by providing full technical support, workers education, development of specialized contractors for high tech applications & product specification.

Our most current General Sales Conditions shall apply. Please consult the Data Sheet prior to any use and processing



SIKA ABYSSINIA CHEMICALS MANUFACTURING PLC

ADDIS ABABA, ETHIOPIA Sebeta, Welete Phone: +251.113.679.748 Fax: +251.116.620.098 E-mail: sika@et.sika.com www.eth.sika.com



BUILDING TRUST